
SIGHTLINE P

3-busbar pendant mounted track system

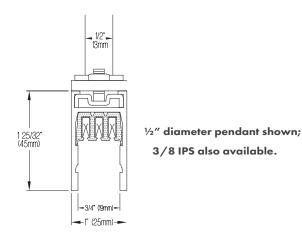




APPLICATIONS

SightLine P is designed to be mounted to ceilings from a 4" x 2 1/8" deep octagonal outlet box with an 3/8 IPS stud that has been mounted sucrely to the ceiling structure. SightLine P is intended to support and power Edison Price Lighting track fixtures prepared for 20-amp, 120-volt service only.

System is 3-busbar, continuously grounded. It may be supplied by one or two individually switched, 120 volt, 20 amp branch circuits. Total capacity is 40 amps when supplied by a single phase, 120/240 volt, three-wire branch circuit. Service wire brought to feed terminals must be #12 AWG solid wire. All components are UL listed for indoor use only.



FEATURES

SightLine P is a pendant mounted 3-busbar track system suitable for wiring with one or two 20 amp circuits. Tracks can be cut to length in the field. Tracks are hung from ceilings by means of $\frac{1}{2}$ or .675" outside diameter pendants.

Pendants of 1/2" OD can each contain four #12 feed wires (by others), sufficient for two 20 amp circuits; 3/8 IPS pendants (.675" OD) can each contain seven #12 feed wires (by others), sufficient for four 20 amp circuits.

Extruded aluminum tracks, feeds and joints offer a number of benefits:

- elegant appearance, with hairline joints between components
- 6' spans between attachment points, rather than the usual 4'
- exceptional durability for heavy use and long life.

SightLine P is comprised of 3 separate roll-formed copper busbars. The busbar's V-shape design offers a more dependable connection than a flat design, thereby eliminating the change of arcing or overheating. Each busbar is individually insulated with highly heat resistant, hydrolytically stable thermoplastic.

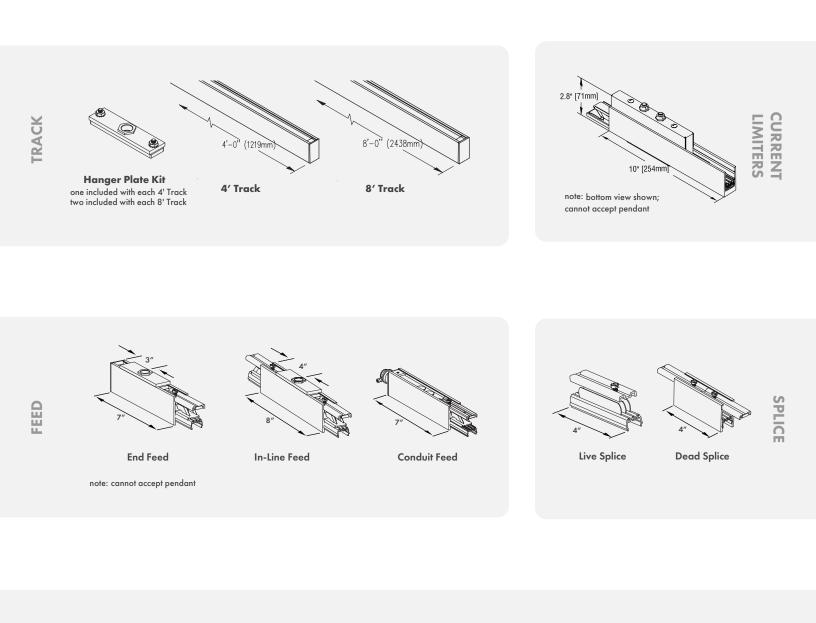
SightLine P is designed so that it completely contains the adapter of the fixture. This feature allows track fixtures to hang from simple $\frac{1}{2}$ " diameter stems free of unsightly screws, levers or knobs.

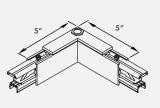
SightLine P consists of 11 components. Components are available in matte white, black and Industrial Silver paint finishes.



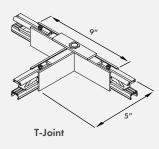
SIGHTLINE P

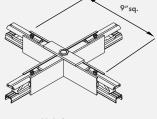
3-busbar pendant mounted track system





L-Joint





X-Joint



SIGHTLINE P

3-busbar pendant mounted track system

COMPONENT	PROD. CODE (WHITE)	PROD. CODE (BLACK)	PROD. CODE (SILVER)	DESCRIPTION
4′ Track	SLP/4	SLP/4B	SLP/4S	Individual 4′0″ length of track with one end cap and one hanger plate.
8' Track	SLP/8	SLP/8B	SLP/8S	Individual 8'0" length of track with one end cap and two hanger plates.
End Feed	SLP/EF	SLP/EFB	SLP/EFS	Feed for electrical service through a pendant; for use at end of track run.
Conduit Feed	SLP/CF	SLP/CFB	SLP/CFS	Feed for electrical service directly into end of track. Includes adapter for ¾″ conduit or BX.
In-Line Feed	SLP/IF	SLP/IFB	SLP/IFS	Feed for electrical service through a pendant; for use at an intermediate location on track run.
Live Splice	SLP/LS	SLP/LSB	SLP/LSS	Components for joining two tracks and connecting their electrical conductors. Fits within track.
Dead Splice	SLP/DS	SLP/DSB	SLP/DSS	Component for joining two tracks without connecting their electrical conductors. Adds 4″ of length to track.
L-Joint	SLP/LJ	SLP/LJB	SLP/LJS	90° joint prewired to connect circuits of adjacent tracks by means of removable 'jumper' wires. May also be used for electrical service through a pendant.
T-Joint	SLP/TJ	SLP/TJB	SLP/TJS	T-joint prewired to connect circuits of adjacent tracks by means of removabl 'jumper' wires. May also be used for electrical service through a pendant.
X-Joint	SLP/XJ	SLP/XJB	SLP / XJS	X-joint prewired to connect circuits of adjacent tracks by means of removab 'jumper' wires. May also be used for electrical service through a pendant.
0.5A Limiter	SLP/LIM.5	SLP/LIM.5B	SLP/LIM.5S	0.5-amp current limiter, one reset button for each circuit; place adjacent to End or In-Line Feed or Conduit Feed.
1A Limiter	SLP/LIM 1	SLP/LIM 1B	SLP/LIM 1S	1-amp current limiter, one reset button for each circuit; place adjacent to End or In-Line Feed or Conduit Feed
3A Limiter	SLP/LIM 3	SLP/LIM 3B	SLP/LIM 3S	3-amp current limiter, one reset button for each circuit; place adjacent to End or In-Line Feed or Conduit Feed
5A Limiter	SLP/LIM 5	SLP/LIM 5B	SLP/LIM 5S	5-amp current limiter, one reset button for each circuit; place adjacent to End or In-Line Feed or Conduit Feed
10A Limiter	SLP/LIM 10	SLP/LIM 10B	SLP/LIM 10S	10-amp current limiter, one reset button for each circuit; place adjacent to End or In-Line Feed or Conduit Feed
Track Cover	SLP/CVR	CONTACT FACTORY	CONTACT FACTORY	8'6" length of cuttable cover, snaps into the open void of the track; white finish, may be painted in field.

* Note: 12' lengths of track are available on special order; contact factory.



3-busbar pendant mounted track system

COMPONENTS

>SightLine P consists of 11 components described below.

>SightLine P pendants should be hung from 4" x 2 1/8" deep octagonal outlet boxes complete with 3/8 IPS studs (both by others) securely mounted to the ceiling structure.

PENDANTS

All pendants may be cut and rethreaded in the field.						
18" pendant, white. ½" (13mm) OD;						
can contain four #12 wires (by others); ¼ – 18 NPS thread18P						
same 18" pendant, black	18PB					
same 18" pendant, Industrial Silver	18PS					
36″ pendant, white	36P					
same 36" pendant, black	36PB					
same 36" pendant, Industrial Silver	36PS					
18″ high capacity pendant, white.						
3/8 IPS (.675"/17mm OD); can contain seven						
#12 wires (by others); 3/8 –18 NPS thread	18PX					
same 18" high capacity pendant, black	18PXB					
same 18" high capacity pendant, Industrial Silver	18PXS					
36″ high capacity pendant, white	36PX					
same 36" high capacity pendant, black	З6РХВ					
same 36" high capacity pendant, Industrial Silver	36PXS					

Made-to-order pendant length, up to 72" total without a coupler, and up to 144" total with a coupler. Contact factory for pricing.

Requires shop drawing approval.

White	, 1/2″ OD+	• total number of inches/P
Black,	1/2" OD+	total number of inches/PB
Silver,	1/2" OD+	total number of inches/PS
White	, 3/8" IPS+ 1	total number of inches/PX
Black,	3/8" IPS+ to	otal number of inches/PXB
Silver,	3/8" IPS+ to	otal number of inches/PXS

PENDANT HARDWARE

>All items below may be used with either $\frac{1}{2}''$ (13mm) or .675'' (17mm) OD pendants.

>All items below are designed for use with $4'' \ge 1/8''$ deep octagonal outlet boxes complete with 3/8 IPS studs (both by others) securely mounted to the ceiling structure.

outlet box cover kit, white. flat 4 ½" (114mm)	ОВС			
same cover, black	OBCB			
same cover, Industrial Silver	OBCS			
canopy kit, white. 5" (127mm) dia x 15/8" (41mm) deep CPY				
same canopy, black	CPYB			
same canopy, Industrial Silver	CPYS			
swivel kit, white. 4 $\ensuremath{\!\!\!\!/}_2''$ (114mm) dia; 45° max sloped ceiling SVL				
same swivel, black	SVLB			
same swivel, Industrial Silver	SVLS			

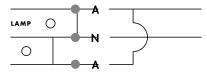
ACCESSORIES

Track cover, snaps into the open face of the track; field cuttable.... SLS/CVR

WIRING

SightLine can be wired in two ways.

Single Circuit limited to 120 volts, 20 amps, single phase.



Two-Circuit

limited to 20 amps each, 120/240 volts, split single phase.

